

Square Footage | 3,500 SF

Timing | Immediate

Frontage | 76' 8"

Rent/Nets | Negotiable

CONTACT

David Dochter

202.971.8989 | david@dochalex.com

Matthew Alexander

202.971.8788 | matthew@dochalex.com

Loren Marx

301.312.9626 | loren@dochalex.com

HIGHLIGHTS

- A prime flagship location in Chevy Chase, situated at the intersection of Wisconsin and Willard, with Friendship Heights Metro access next door
- Encircled by prominent destinations like The Collection and The Shops at Wisconsin Place, with key drivers including Whole Foods, Trader Joe's, Porsche, Sephora, Tiffany & Co, and more
- ▼ Exceptional demographic mix of income, population density, and education

NEARBY TENANTS

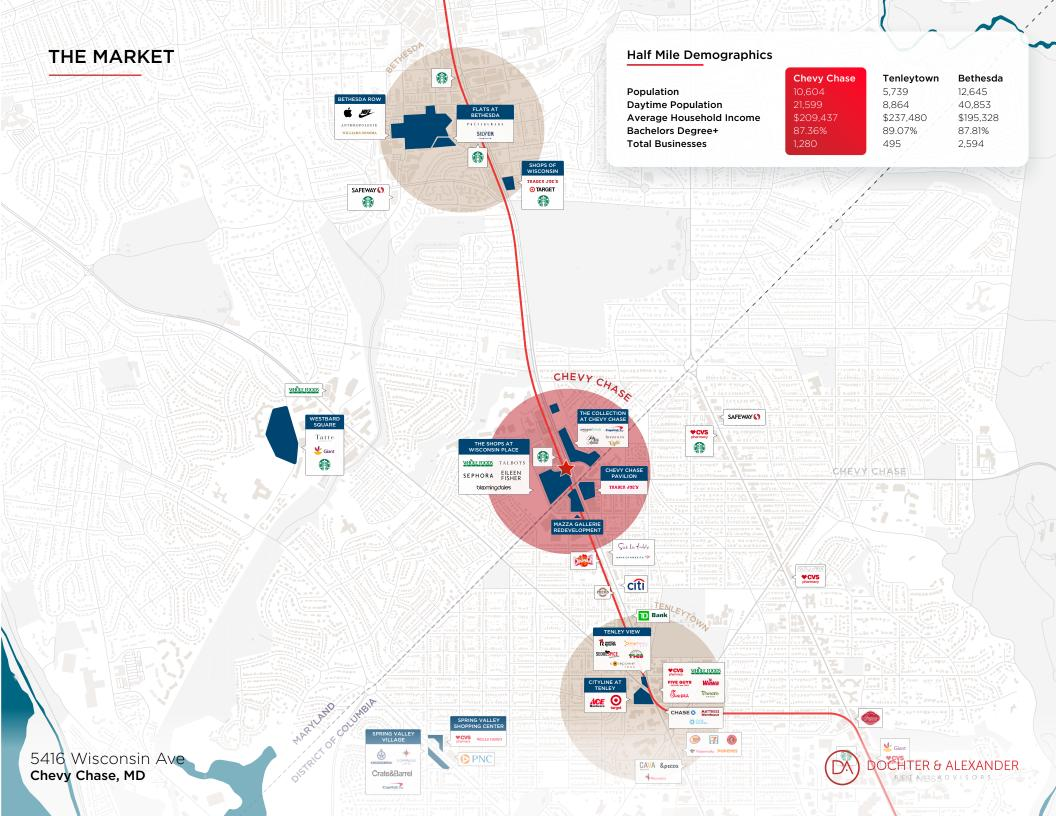


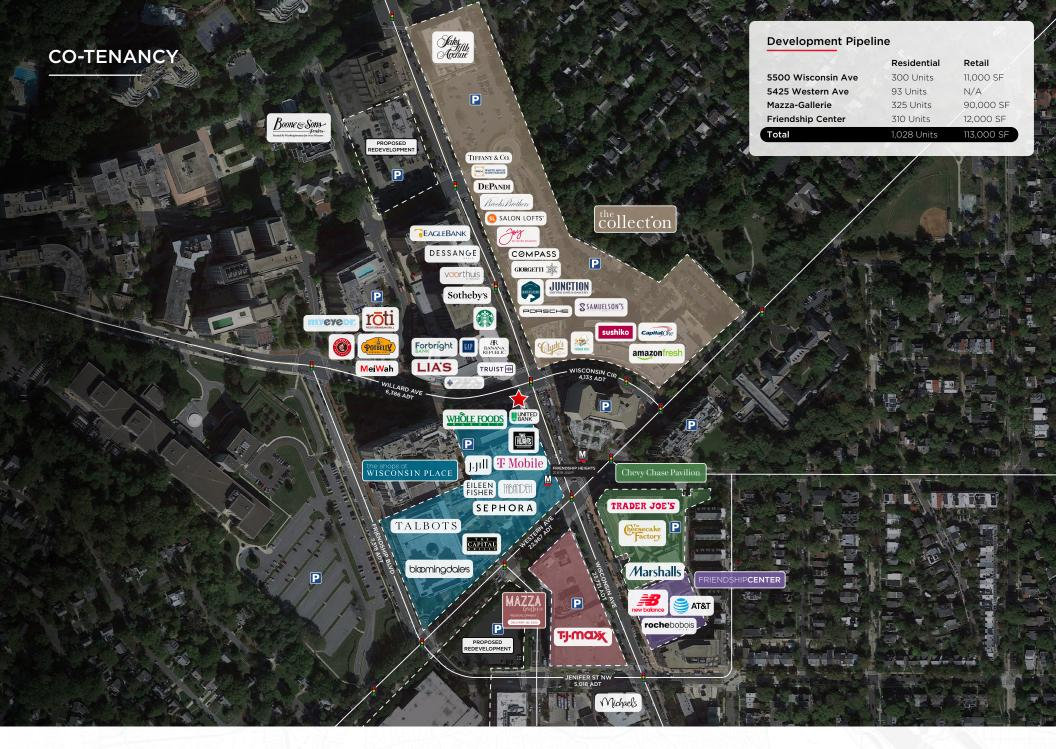
SEPHORA TRADER JOE'S





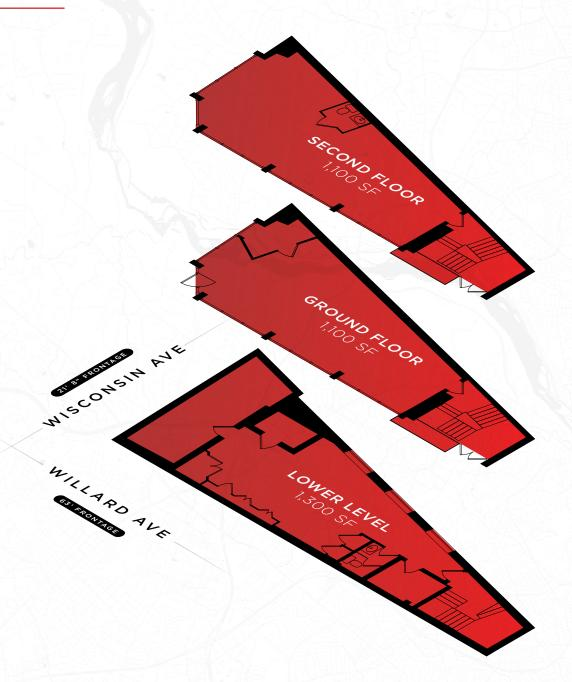








FLOORPLAN



SPECS

Square Footage | 3,500 SF

1st | 1,100 SF

2nd | 1,100 SF

LL | 1,300 SF

Timing | Immediate

Rent/Nets | Negotiable

CONTACT

David Dochter

202.971.8989 david@dochalex.com

Matthew Alexander

202.971.8788 matthew@dochalex.com

Loren Marx

301.312.9626 loren@dochalex.com

DOCHALEX.COM









NEARBY DEVELOPMENT WITHIN A 5 MIN WALK

113K SF RETAIL

1,028 RESI UNITS

AVERAGE TRAFFIC COUNT DAILY ON WISCONSIN AVE

23,721

AVERAGE HOUSEHOLD INCOME WITHIN 1 MILE

\$236,180

AVERAGE METRO RIDERS
AT FRIENDSHIP HEIGHTS STATION

25,480AVERAGE WEEKLY

DEMOGRAPHICS*	.5 Miles	1 Miles	3 Mile
DAYTIME POPULATION	21,560	39,682	222,244
AVERAGE HOUSEHOLD INCOME	\$209,246	\$236,180	\$229,513
BACHELORS DEGREE+	87.32%	88.39%	87.14%
RETAIL, FOOD & DRINK EXPENDITURE	\$295M	\$748M	\$4.4B
*2024 Data			

